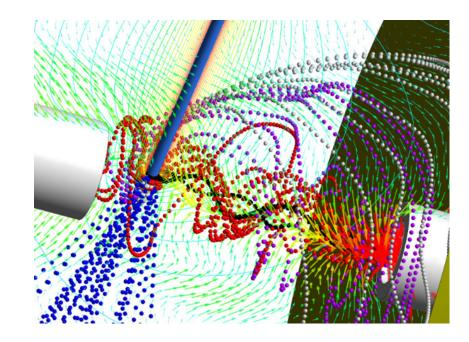


FY 2017 ANNUAL REPORT OF SPONSORED PROGRAM ACTIVITY



GEORGIA INSTITUTE OF TECHNOLOGY FY17 ANNUAL REPORT OF SPONSORED PROGRAM ACTIVITY

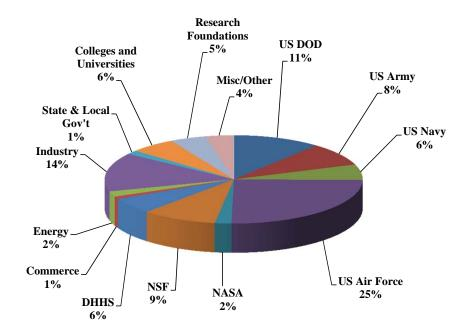
TABLE OF CONTENTS

	Page
NEW SPONSORED PROGRAM AWARDS	
FY16 - FY17 New Sponsored Program Awards by Funding Source	1
Trend Analysis of New Sponsored Program Awards by Value	2
FY17 New Sponsored Program Awards by College/Unit	3
Trend Analysis of Submitted Proposals and New Sponsored Awards	4
SPONSORED PROGRAMS TOTAL COSTS	
Trend Analysis of Sponsored Programs Total Costs	5
Sponsored Programs Costs by Major Source	6
Sponsored Programs Costs by College/Unit	7
Sponsored Program Costs by Natural Classification	8
SPONSORED PROGRAMS DIRECT COSTS	
Trend Analysis of Sponsored Programs Direct Costs	9
Sponsored Programs Direct Costs by Major Source	10
Resident Instruction - FY17 Sponsored Direct Costs by College/Unit	11
College of Computing - FY17 Sponsored Direct Costs	12
College of Sciences - FY17 Sponsored Direct Costs	13
College of Engineering - FY17 Sponsored Direct Costs	14
Ivan Allen College - FY17 Sponsored Direct Costs	15
Trend Analysis of Graduate Student Tuition Remission Recoveries	16
Graduate Student Tuition Remission Recoveries - FY17	17
SPONSORED PROGRAMS FACILITIES & ADMINISTRATIVE COST RECOVERIES	
Trend Analysis of Sponsored Programs Facilities & Administrative Cost Recoveries	18
Sponsored Programs Facilities & Administrative Costs by Major Source	19
Resident Instruction - FY17 Facilities & Administrative Cost Recoveries by College/Unit	20
College of Computing - FY17 Facilities & Administrative Cost Recoveries	21
College of Sciences - FY17 Facilities & Administrative Cost Recoveries	22
College of Engineering - FY17 Facilities & Administrative Cost Recoveries	23
Ivan Allen College - FY17 Facilities & Administrative Cost Recoveries	24
Reporting Context - Expenditures for Sponsored Programs, Sponsored Research, and Total Research	25

NEW SPONSORED PROGRAM AWARDS FISCAL YEAR 2017

FY 2017 ANNUAL REPORT

New Awards by Sponsor



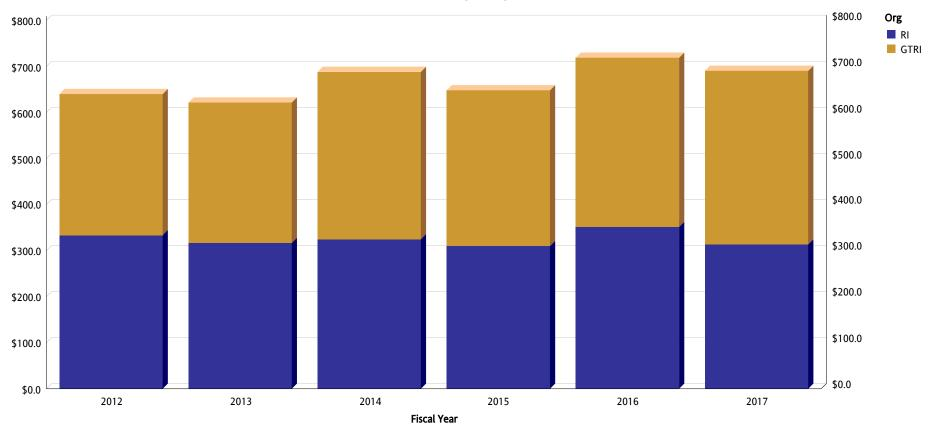
(Millions)	FY16 Total	FY17 Total	% Incr/Decr
US DOD	\$100.1	\$76.3	-24%
US Army	\$96.6	\$58.4	-40%
US Navy	\$22.8	\$39.6	74%
US Air Force	\$138.7	\$172.9	25%
NASA	\$6.8	\$14.4	112%
NSF	\$84.9	\$64.9	-24%
DHHS (NIH)	\$35.6	\$40.9	15%
Commerce	\$7.5	\$6.2	-17%
Energy	\$14.4	\$13.7	-5%
Industry	\$101.9	\$98.0	-4%
State and Local			
Gov't	\$13.4	\$9.9	-26%
Colleges and			
Universities	\$38.6	\$39.5	2%
Research			
Foundations	\$38.7	\$31.0	-20%
Misc/Other	\$18.9	\$24.7	31%
	•		
TOTAL	\$718.9	\$690.4	-4%

¹⁾ Based on OSP Funds Report (CA8080)

FY 2017 ANNUAL REPORT

Trend Analysis of New Awards by Value

FY 2012 - 2017



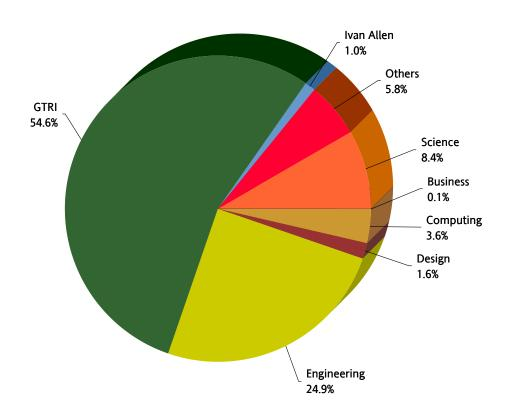
(Millions)	2012	2013	2014	2015	2016	2017
GTRI	\$306.2	\$304.9	\$363.3	\$338.2	\$367.5	\$377.0
RI	\$333.7	\$316.7	\$324.9	\$310.0	\$351.4	\$313.4
Total	\$639.9	\$621.6	\$688.2	\$648.2	\$718.9	\$690.4

¹⁾ Data per Cognos Contractual Package Metatables

FY 2017 ANNUAL REPORT

FY 2017 New Awards by College/Unit

Total \$690.4 Million

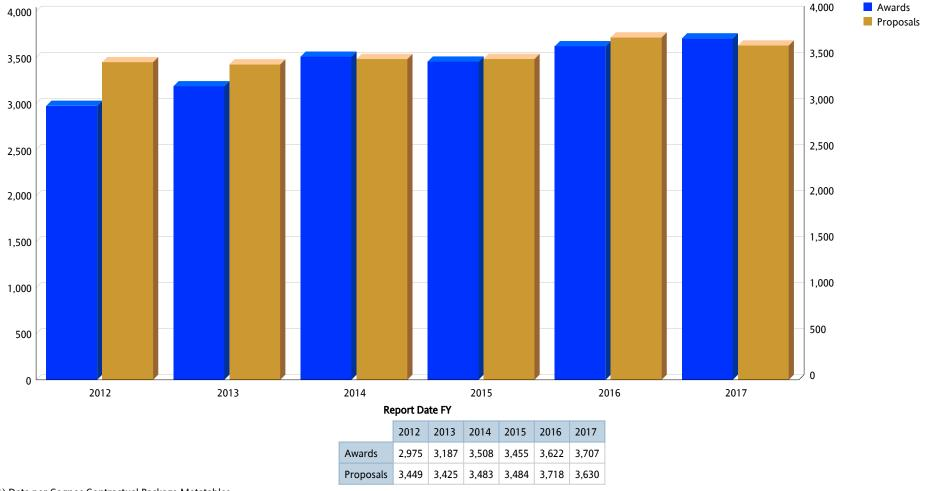


(Millions)	Business	Computing	Design	Engineering	GTRI	Ivan Allen	Others	Science	Total
	\$0.5	\$24.7	\$11.0	\$172.0	\$377.0	\$7.1	\$40.4	\$57.8	\$690.4

FY 2017 ANNUAL REPORT

Trend Analysis of New Awards and Proposals

FY 2012 - 2017



¹⁾ Data per Cognos Contractual Package Metatables

SPONSORED PROGRAMS TOTAL COSTS FISCAL YEAR 2017

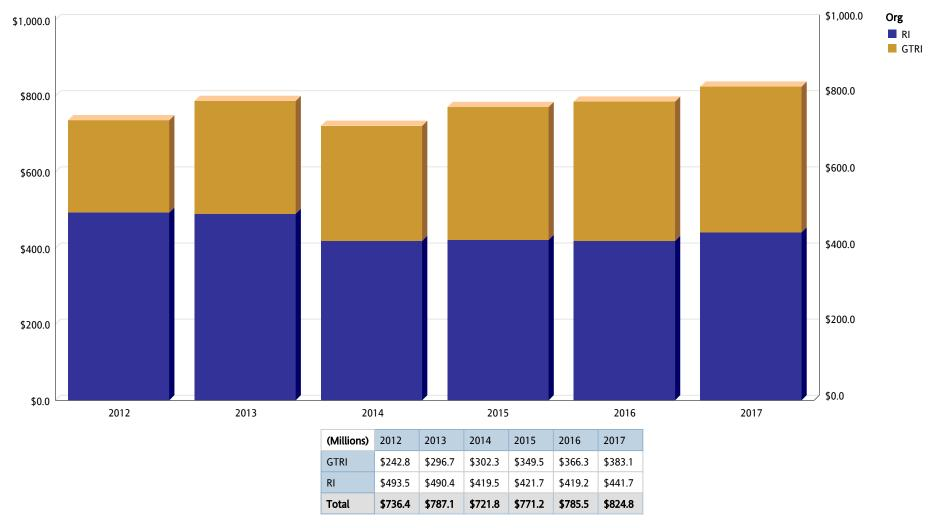
The totals reported in this section include the following amounts:

- 1. Direct expenditures for projects funded by the Georgia Tech Foundation and the Georgia Tech Research Corporation
- 2. Facilities & Administrative (indirect) cost recoveries for both the Institute and the Georgia Tech Research Corporation
- 3. Sponsored programs total costs include both sponsored research and all other sponsored activities
- 4. Expenditures funded by the Georgia Tech Athletic Association for capital projects

FY 2017 ANNUAL REPORT

Trend Analysis of Sponsored Programs Total Costs

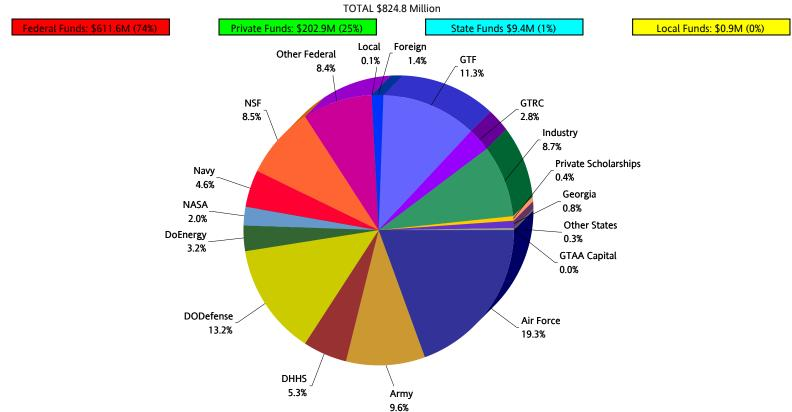
FY 2012-2017



FY 2017 ANNUAL REPORT

FY 2017 Sponsored Programs Total Costs by Major Source



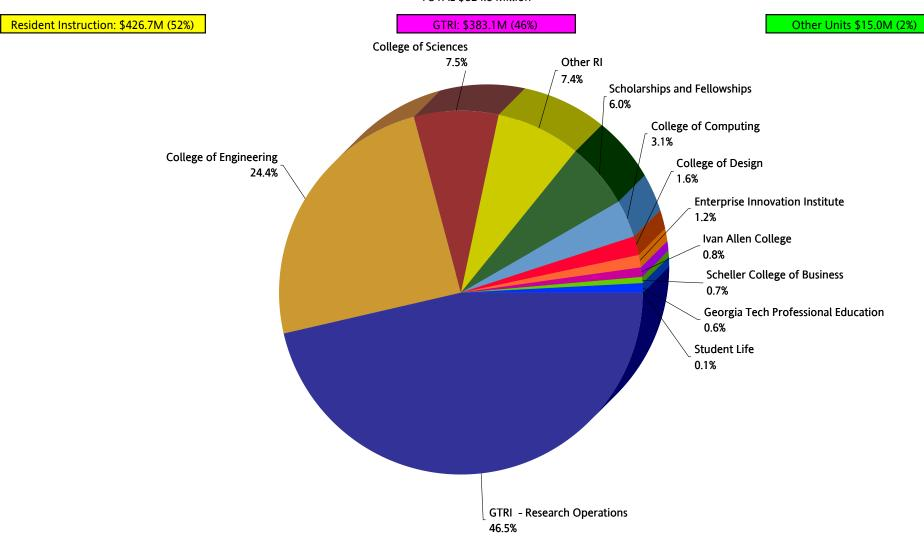


(Millio	s) Air	Army	DHHS	DODefense	DoEnergy	NASA	Navy	NSF	Other	Local	Foreign	GTF	GTRC	Industry	Private	Georgia	Other	GTAA	Total
	Force								Federal						Scholarships		States	Capital	
	\$159.5	\$79.4	\$43.6	\$109.2	\$26.2	\$16.7	\$38.2	\$69.8	\$69.1	\$0.9	\$11.5	\$93.3	\$22.8	\$71.9	\$3.1	\$6.8	\$2.6	\$0.3	\$824.8

FY 2017 ANNUAL REPORT

FY 2017 Sponsored Programs Total Cost by College/Unit

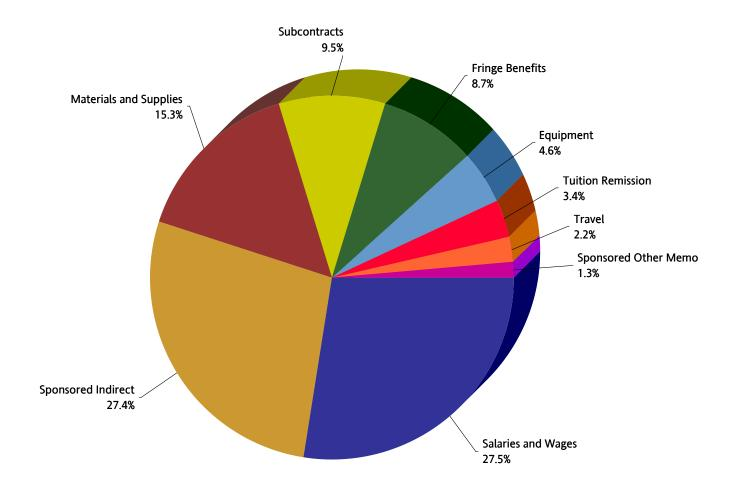
TOTAL \$824.8 Million



FY 2017 ANNUAL REPORT

FY 2017 Sponsored Programs Total Cost by Classification

TOTAL \$824.8 Million



DIRECT COSTS FISCAL YEAR 2017

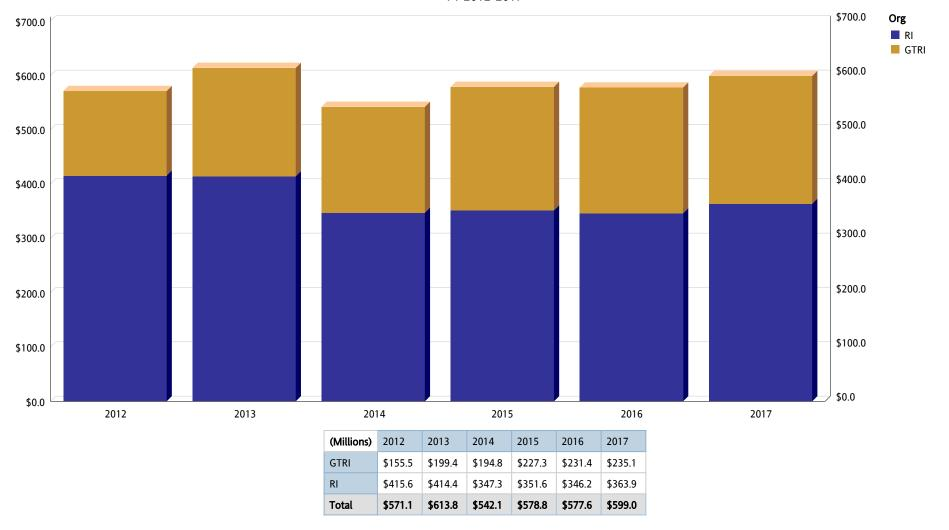
The totals reported in this section include the following amounts:

- 1) Direct expenditures for projects funded by the Georgia Tech Foundation and the Georgia Tech Research Corporation.
- 2) Direct Costs include both sponsored research and all other sponsored activities
- 3) Expenditures funded by the Georgia Tech Athletic Association for capital projects

FY 2017 ANNUAL REPORT

Trend Analysis of Sponsored Programs Direct Costs

FY 2012-2017

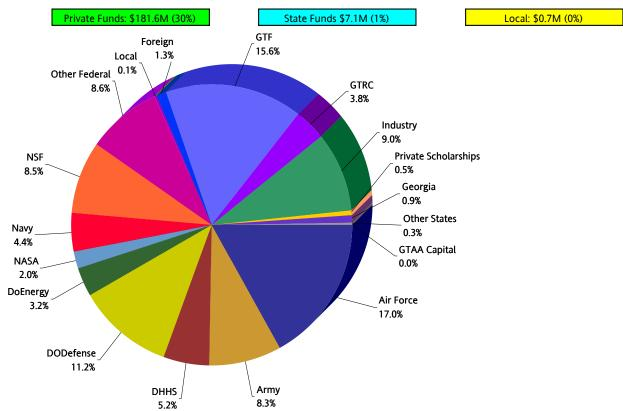


FY 2017 ANNUAL REPORT

FY 2017 Sponsored Programs Direct Costs by Major Source

TOTAL \$599.0 Million

Federal Funds: \$409.6M (69%)

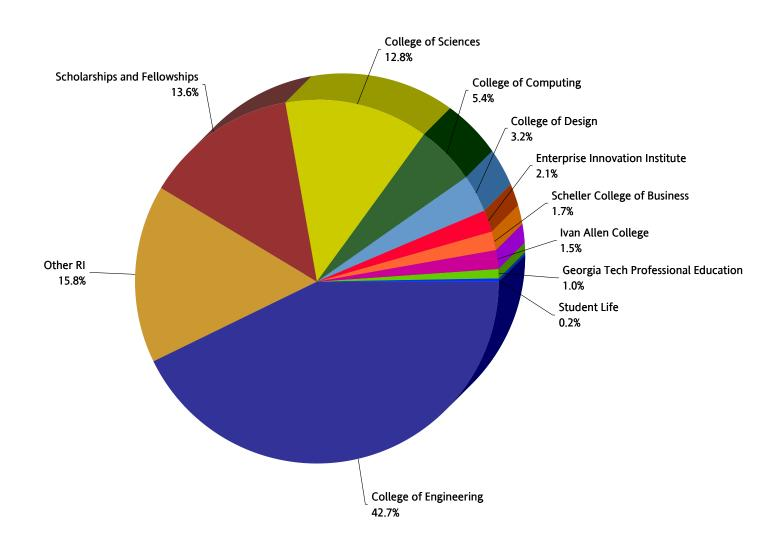


(Millions)	Air Force	Army	DHHS	DODefense	DoEnergy	NASA	Navy	NSF	Other Federal	Local	Foreign	GTF	GTRC	Industry	Private Scholarships	Georgia	Other States	GTAA Capital	Total
	\$101.7	\$49.9	\$31.3	\$67.2	\$18.9	\$12.0	\$26.5	\$50.8	\$51.3	\$0.7	\$8.1	\$93.3	\$22.8	\$54.0	\$3.1	\$5.1	\$2.0	\$0.3	\$599.0

FY 2017 ANNUAL REPORT

FY 2017 Resident Instruction and Other Units Direct Costs

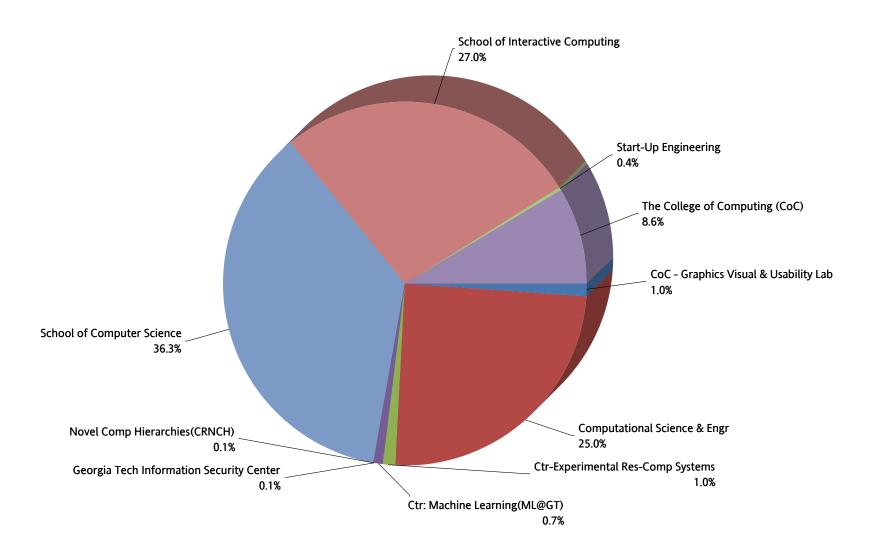
TOTAL \$363,882,000



FY 2017 ANNUAL REPORT

FY 2017 College of Computing Direct Costs

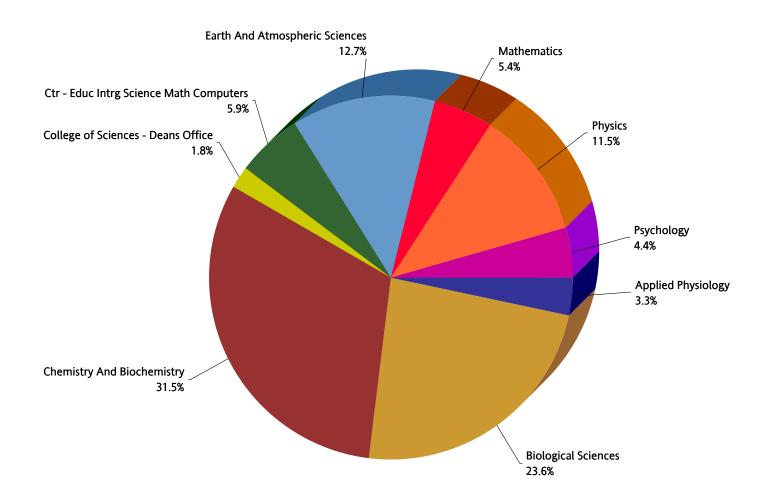
TOTAL \$19,506,000



FY 2017 ANNUAL REPORT

FY 2017 College of Sciences Direct Costs

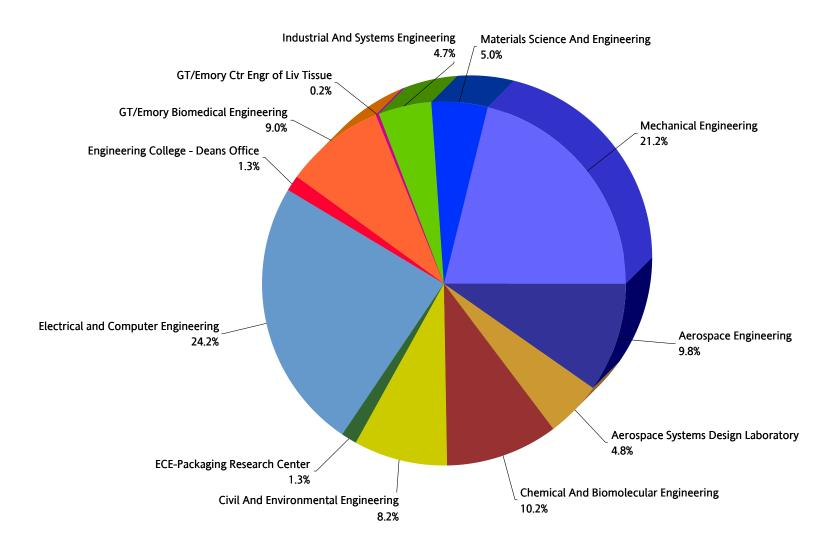
TOTAL \$46,512,000



FY 2017 ANNUAL REPORT

FY 2017 College of Engineering Direct Costs

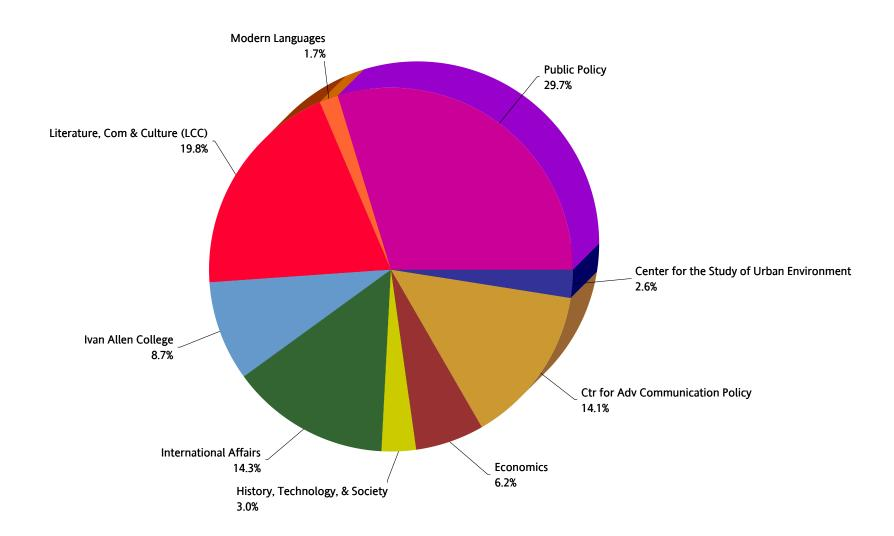
TOTAL \$155,422,000



FY 2017 ANNUAL REPORT

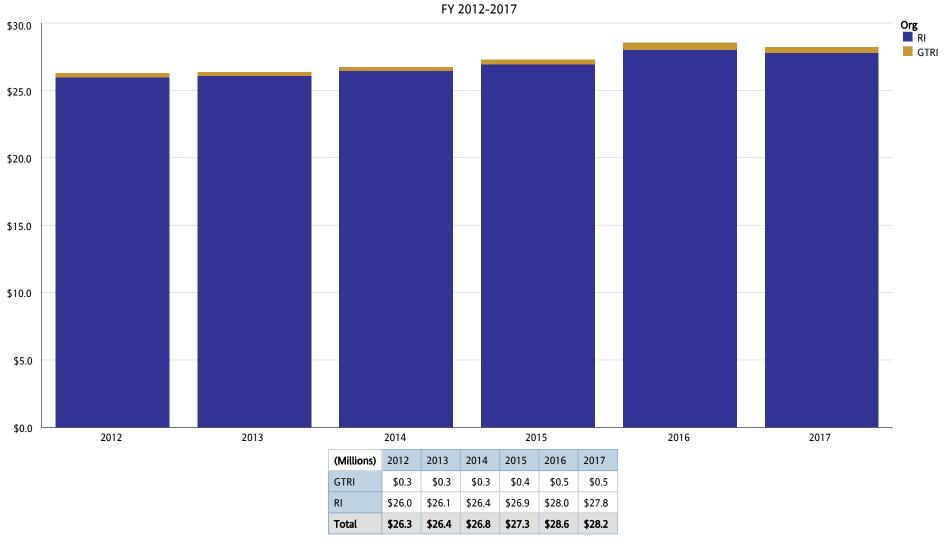
FY 2017 Ivan Allen College Direct Costs

TOTAL \$5,392,000



FY 2017 ANNUAL REPORT

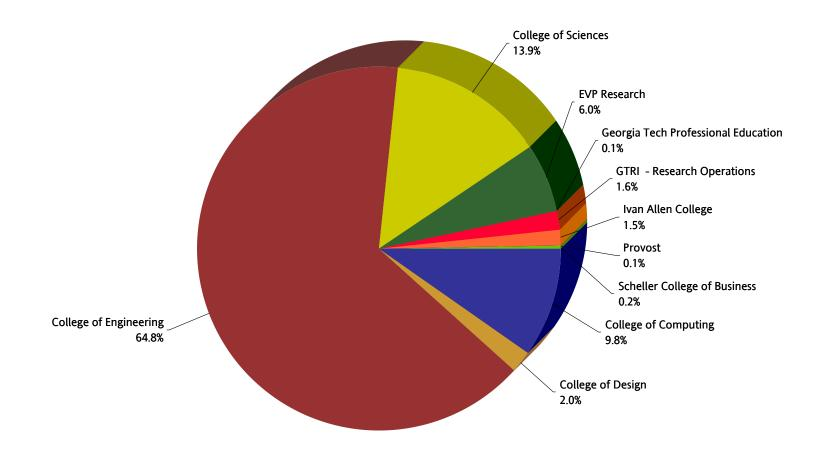
Trend Analysis of Graduate Tuition Remission Recoveries



FY 2017 ANNUAL REPORT

FY 2017 Graduate Student Remission Recoveries

TOTAL \$28,250,000



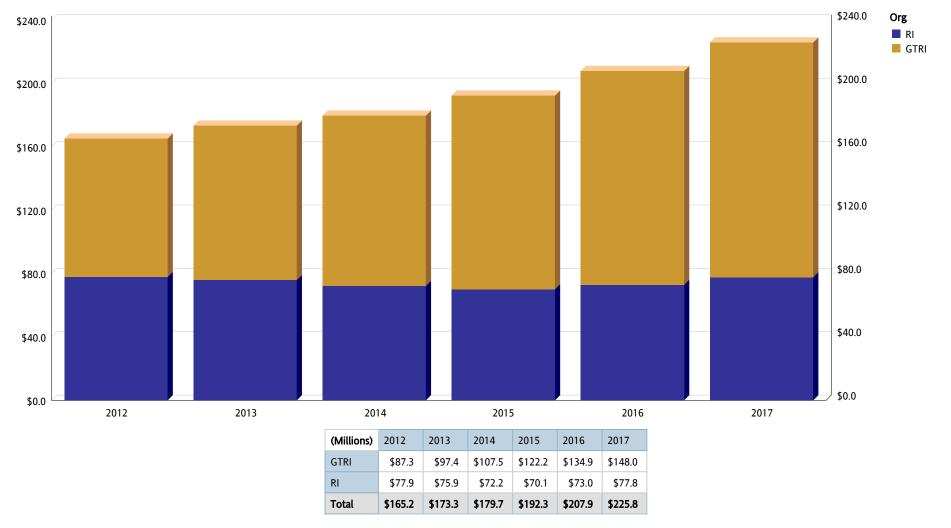
FACILITIES AND ADMINISTRATIVE COST RECOVERIES FISCAL YEAR 2017

The totals reported in this section include Facilities & Administrative (indirect) cost recoveries for both the Institute and the Georgia Tech Research Corporation.

FY 2017 ANNUAL REPORT

Trend Analysis of Sponsored Programs F&A Cost Recoveries

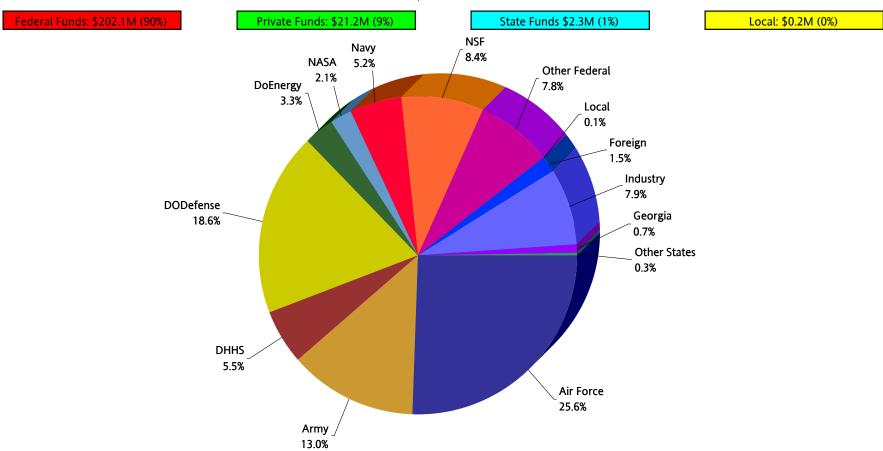
FY 2012-2017



FY 2017 ANNUAL REPORT

FY 2017 Sponsored Programs F&A Costs by Major Source

TOTAL \$225.8 Million

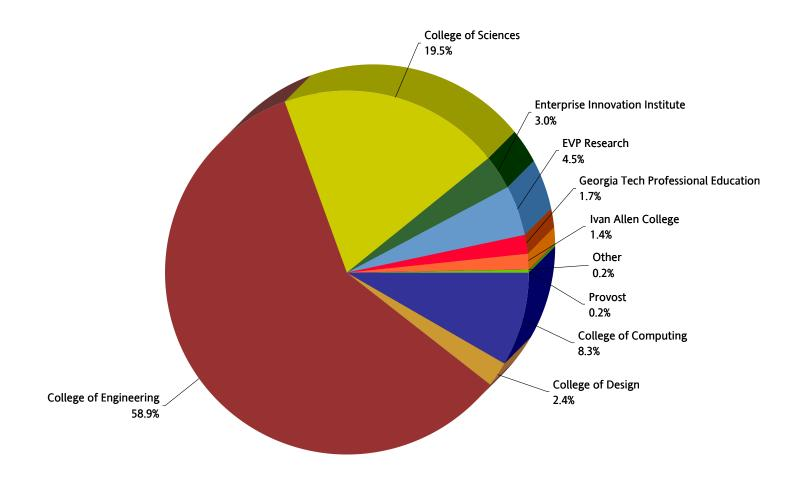


(Millions)	Air Force	Army	DHHS	DODefense	DoEnergy	NASA	Navy	NSF	Other Federal	Local	Foreign	Industry	Georgia	Other States	Total
	57.8	29.4	12.4	42.0	7.3	4.7	11.7	19.0	17.7	0.2	3.4	17.8	1.7	0.6	\$225.8

FY 2017 ANNUAL REPORT

FY 2017 Resident Instruction and Other Units F&A Costs

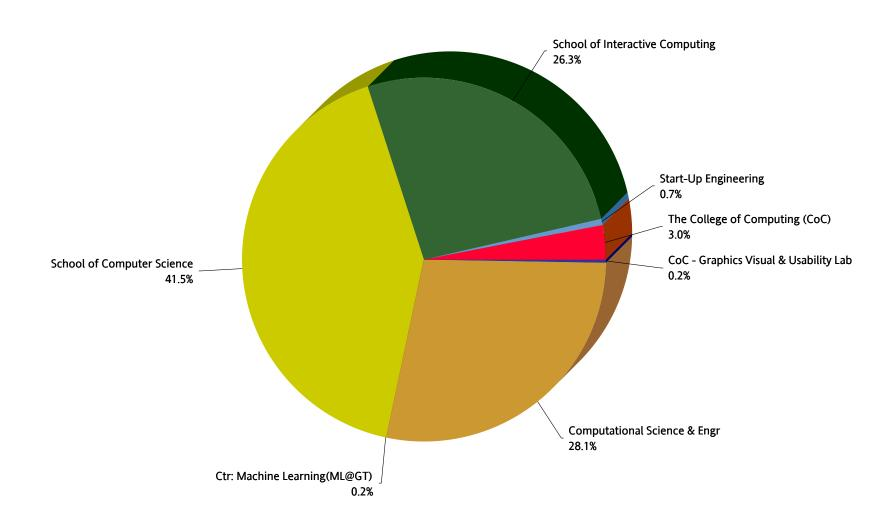
TOTAL \$77,779,000



FY 2017 ANNUAL REPORT

FY 2017 College of Computing F&A Costs

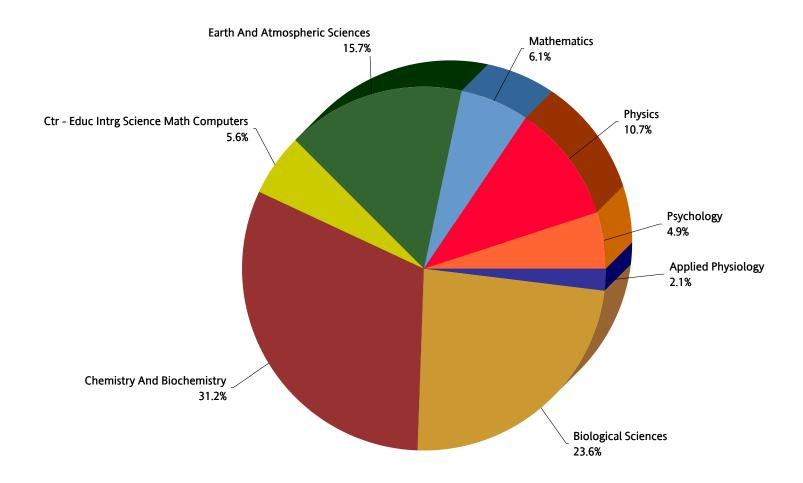
TOTAL \$6,424,000



FY 2017 ANNUAL REPORT

FY 2017 College of Sciences F&A Costs

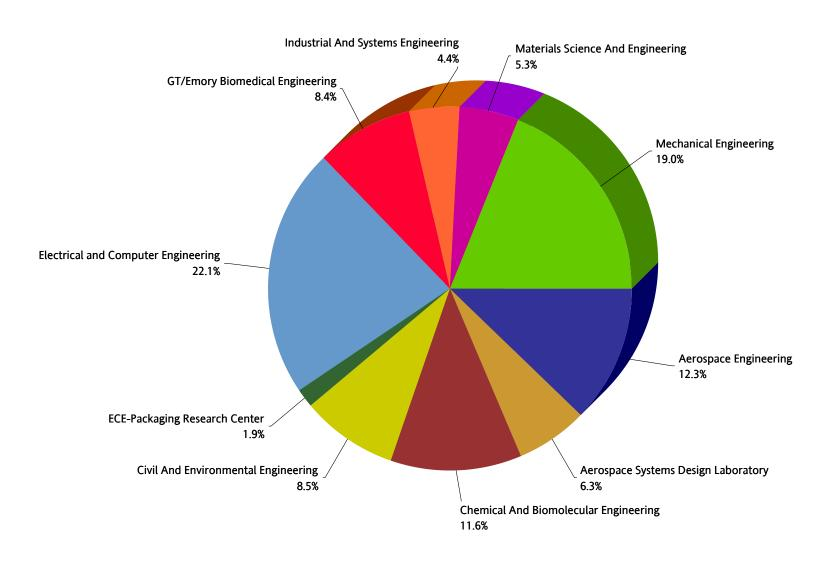
TOTAL \$15,167,000



FY 2017 ANNUAL REPORT

FY 2017 College of Engineering F&A Costs

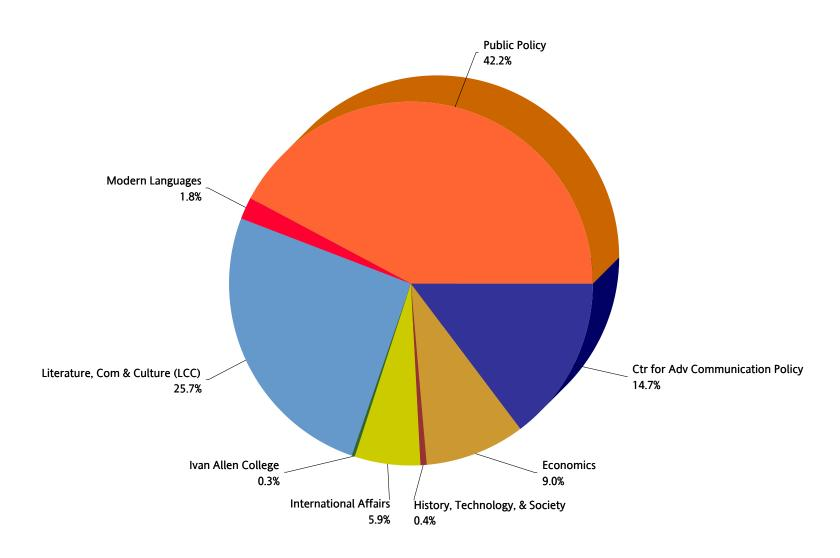
TOTAL \$45,767,000



FY 2017 ANNUAL REPORT

FY 2017 Ivan Allen College F&A Costs

TOTAL \$1,121,000



Reporting Context FY 2017

Sponsored Program Expenditures

Research Expenditures

Research			Sponsor Funded	
	Direct	\$ 482,781,789	Direct	\$ 482,781,789
	Indirect *	222,585,830		
	Total	705,367,619	Institute Funded Research	
			Resident Instruction	
			Design	4,745,183
Other Sponsor	ed		Computing	8,451,025
	Direct	66,654,677	Engineering	70,922,218
	Indirect	3,230,445	Sciences	34,436,371
	Total *	69,885,122	Ivan Allen	1,893,729
			Business	212,795
	Total Sponsored	775,252,741	Other Centers**	33,979,118
			Total RI	154,640,439
Scholarships &	& Fellowships	49,524,591		
			GTRI	121,884,041
			GTPE	-
Total			EII	1,783,716
	Direct	598,961,057	Total Institute Sponsored	278,308,196
-	F&A Costs*	225,816,275		
	Total	\$ 824,777,332	Total Research	\$ 761,089,985

^{*} Includes GTRC/GTARC Indirect Collections of \$62,168,157 and Excludes GTAA Personal Services of \$19,785,898

^{**} Includes Georgia Research Alliance and Research Support. Lottery funds distributed to departments/units.